

Sight Word Reading Flashcards

Sight words are words that are not decodable (cannot be sounded out) for one of two reasons:

- 1. They do not follow regular phonics rules.
- 2. The phonics rule has not been taught yet.

To help beginning readers, the first several steps of DOG ON A LOG Books limit sight words to short words that are necessary when writing a story. As the steps advance and reading skills become more established, the sight words will get bigger. Sight words bring so much more depth to books, plus children will encounter them in other reading. I list the sight words so that the children can be prepared in advance of reading, if necessary.

Below is a list of the sight words that are introduced in each step. They will be seen again in following steps. Not every sight word is seen in every book. As I publish new Steps of books, I will update this printable to include the new sight words.

The following pages are printable flashcards for reading practice. If you laminate the pages before you cut them, they should be fairly durable, though once you cut them, they are not waterproof. If you want them waterproof, cut them before laminating, lay the cut cards with plenty of room between them, then cut between the cards.

We do sight word cards as part of our daily routine. At first, we had to do sight word cards every day. At this time, we don't do them every day, but if we go too long without doing them, they can sometimes be forgotten.

As your student progresses through the steps, you may be able to remove some of the words from the sight word stack. For example, "like" is introduced in Step 1 to make stories more interesting. However, silent e is taught in Step 5. At that time it may be appropriate to remove it from the sight word stack.

Some steps will have blank cards. You can use them for additional words you want to focus on. A 'wet erase" can be used to write on laminated cards. It should not smudge as a dry erase would and can be easily removed with a damp cloth.

Step 1

a, are, be, does, go, goes, has, he, her, his, into, is, like, my, of, OK, says, see, she, the, they, to, want, you

Step 2

could, do, eggs, for, from, have, here, I, likes, me, nest, onto, or, puts, said, say, sees, should, wants, was, we, what, would, your

Step 3

as, Mr., Mrs., no, put, their, there, where

Step 4

push, saw

Step 5

come, comes, egg, pull, pulls, talk, walk, walks

Step 6

Ms., so, some, talks

Step 7

Hmmm, our, out, Pop E., TV

Copyright ©2019 By Pamela Brookes All Rights Reserved. For information, contact the publisher at <u>read@dogonalogbooks.com</u> DOG ONA LOG Books Tucson, Arizona









You	Want	g
they	tре	she




likes	F-A	here
have	from	for
eggs	do	could



should	Sees	Say
Said	bnts	٩
onto	nest	B

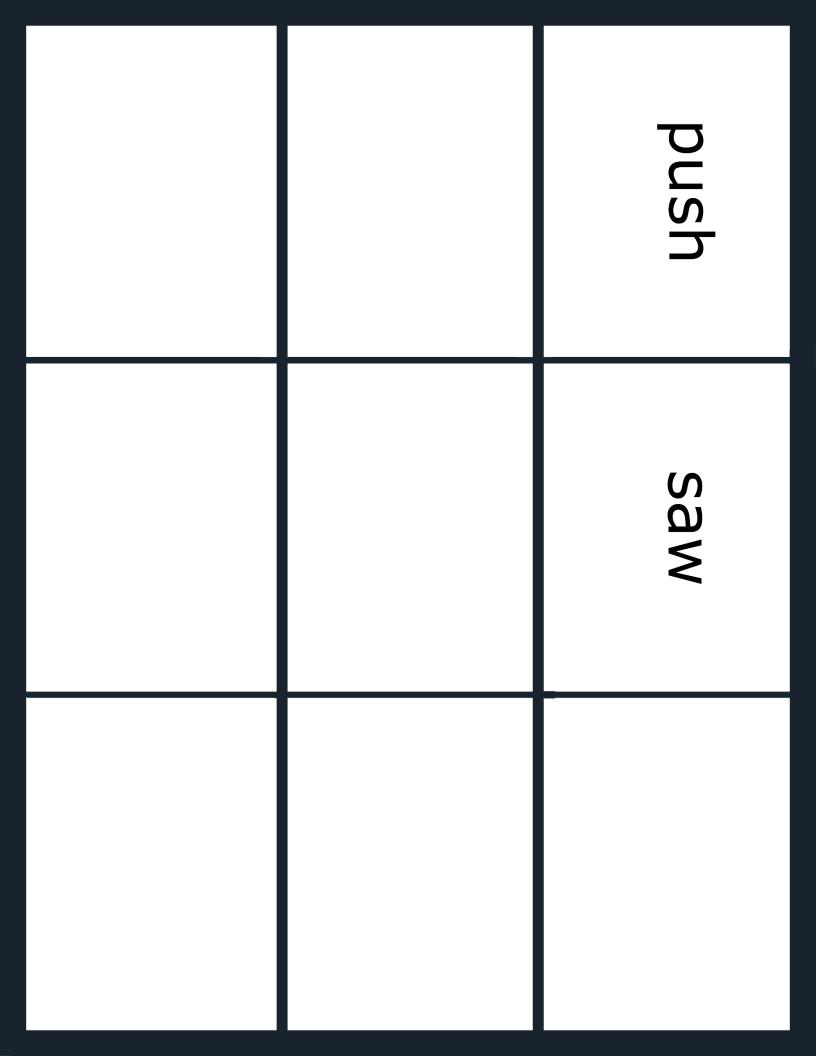



Your	Mould	what
Š	Was	wants




	where	there
their	put	DO
Mrs.	۲۲	as


























	walks	Walk
talk	SIInd	pul
egg	comes	come











Terms of Use

DOG ON A LOG Printables are made available free of charge for educational purposes.

You may:

- Use them in a home, group, or school setting.
- Place a link to them on your website.
- Create individualized game cards using the supplied Word docx and PDF files.

You may NOT:

• Use the Tup or other copyrighted images except in the personalization of game cards.

- You may not sell or distribute DOG ON A LOG Printables.
- You may not host them on your website or upload them to any other website or shared website.



Copyright © 2019 By Pamela Brookes All Rights Reserved. For information, contact the publisher at <u>read@dogonalogbooks.com</u> DOG ON A LOG Tucson, Arizona Public Domain images from <u>www.clker.com</u>